

WORKS APPROVAL

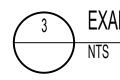


EAST ELEVATION - LAKE



Signage Area = 1.5m (h) x 2.7m(w) Acrylic profile cut lettering and crest





WEST ELEVATION - ALEXANDRINA DRIVE

Project CGS ROWING SHED REDEVELOPMENT DATE ISSUE REV N Date 27.04.18 WORKS APPROVAL А ALEXANDRINA DRIVE, YARRALUMLA BAY Drawn Division YARRALUMLA Client Block Section 3 19 1:1 Canberra Grammar School Scale Drawing EXTERNAL SIGNAGE PLAN All dimensions to be checked on site. Any discrepencies the be referred to architect prior to proceeding. All levels to AHD u.n.o. All measurements in milimetres. Use written dimensions only. Do not Scale from drawings. Job No. 1 Dwg No. DA



EXAMPLE OF SCHOOL SIGNAGE

OV 2017			
_K/SA		Steve Andrea ARCHITECTURE P/L ARBN NSW 6954 ACT 2261	
100			
715			
A30	Rev: A	m 0412029146 t 62327199	